ISSN : 0082 - 6340 E-ISSN : 2337 - 876X Accredited : 30/E/KPT/2018



A JOURNAL ON ZOOLOGY OF THE INDO-AUSTRALIAN ARCHIPELAGO

Vol. 46, pp. 1–113

December 2019



Published by

RESEARCH CENTER FOR BIOLOGY INDONESIAN INSTITUTE OF SCIENCES BOGOR, INDONESIA

ISSN : 0082 - 6340 E-ISSN : 2337 - 876X Accredited : 30/E/KPT/2018



A JOURNAL ON ZOOLOGY OF THE INDO-AUSTRALIAN ARCHIPELAGO

Vol. 46, pp. 1-113

December 2019



Published by

RESEARCH CENTER FOR BIOLOGY INDONESIAN INSTITUTE OF SCIENCES BOGOR, INDONESIA ISSN : 0082 - 6340 E-ISSN : 2337 - 876X Accredited : 30/E/KPT/2018

# TREUBIA

#### A JOURNAL ON ZOOLOGY OF THE INDO-AUSTRALIAN ARCHIPELAGO Vol. 46, pp. 1–113, December 2019

## **Board of Editors:**

Dr. Djunijanti Peggie, M.Sc. (Chief Editor)
Dr. Dewi Malia Prawiradilaga, M.Rur.Sc.
Dr. Daisy Wowor, M.Sc.
Dr. Kartika Dewi
Dr. Dhian Dwibadra
Dr. Conni Margaretha Sidabalok, M.App.Sc.

#### **International Editors:**

Dr. Paul Bates, M.A.	Harrison Institute Bowerwood House 15 Botolph's Road Sevenoaks,			
	Kent, TN13 3AQ, UK			
Dr. Thomas von Rintelen	Museum für Naturkunde Leibniz - Institut für Evolutions und			
	Biodiversitat sforschung an der Humboldt-University zu Berlin,			
	Invaliden straße 43, 10115 Berlin, Germany			
Dr. Alan T. Hitch	University of California, Davis, CA 95616, USA			
	•			

#### **Referees:**

Dr. Chris Reid	Entomology, University New South Wales, Australian Museum, 1 William Street, Sydney, NSW 2010, Australia			
Dr. Michael Balke	Zoologische Staatssammlung München, Münchhausenstraße 21, München, 81247 Germany			
Dr. Chris J Müller	Australian Museum, 6 College Street, Sydney, NSW 2010, Australia			
Dr. Chooi Khim Phon	Tropical Forest Biodiversity Centre, Forest Research Institute Malaysia (FRIM), Kepong, Selangor; Zoological and Ecological Research Network, Institute of Biological Sciences, Faculty of Science, University of Malaya, Kuala Lumpur, Malaysia			
Prof. Dr. Masahiro Ôhara	The Hokkaido University Museum, Japan			
Dr. Peter Allsopp	Queensland Museum, South Brisbane, Queensland, Australia			
Dr. Aleš Bezděk	Biology Centre of the Czech Academy of Sciences, Institute of Entomology, Czech Republic			
Dr. Mirza D. Kusrini	Bogor Agricultural University, IPB-Department of Forest Resources Conservation and Ecotourism, Bogor, Indonesia			
Prof. Dr. Susumu Ohtsuka	Graduate School of Integrated Sciences for Life, Setouchi Field Science Center, Hiroshima University, Japan			
Dr. J. C. von Vaupel Klein	Rembrandtlaan 57, Bilthoven, Netherlands			
Dr. R.I. Vane-Wright	Durrell Institute of Conservation and Ecology, School of Anthropology and Conservation, University of Kent, Canterbury, CT2 7NR, UK; Life Sciences, Natural History Museum, Cromwell Road, London SW7 5BD, UK			
Dr. Sih Kahono	Zoology Division, Research Center for Biology, Indonesian Institute of Sciences (LIPI), Indonesia			
Eko Sulistyadi, M.Si.	Zoology Division, Research Center for Biology, Indonesian Institute of Sciences (LIPI), Indonesia			
Maharadatunkamsi, M.Sc.	Zoology Division, Research Center for Biology, Indonesian Institute of Sciences (LIPI), Indonesia			
Prof. Dr. Paul A. Racey	Queensland Museum, South Brisbane, Queensland, Australia			

Managing Assistant: Sri Wulan, S. Ikom.

**Layout:** Liana Astuti

**Distribution:** Rustan Nawawi

Subscription and Exchange

TREUBIA

RECUBIA RESEARCH CENTER FOR BIOLOGY - INDONESIAN INSTITUTE OF SCIENCES (LIPI) Jl. Raya Jakarta-Bogor Km. 46, Cibinong-Bogor 16911, Indonesia e-mail: treubia@gmail.com http://e-journal.biologi.lipi.go.id/index.php/treubia

# VOL. 46, DECEMBER 2019

# CONTENT

Yaheita Yokoi, Hiroshi Makihara and Woro A. Noerdjito Callidiopini beetles (Coleoptera: Cerambycidae) in the collection of Museum Zoologicum Bogoriense, Indonesia	1–20
<b>R.I. Vane-Wright</b> The identity of <i>Euploea tulliolus goodenoughi</i> Carpenter, 1942, a crow butterfly (Lepidoptera: Nymphalidae, Danainae) from Papua New Guinea	21–34
Raden Pramesa Narakusumo and Michael Balke Four new species of <i>Epholcis</i> Waterhouse (Coleoptera: Scarabaeidae: Melolonthinae: Maechidiini) from the Moluccas, Indonesia	35-50
Mediyansyah, Amir Hamidy, Misbahul Munir and Masafumi Matsui A new tree frog of the genus <i>Kurixalus</i> Ye, Fei & Dubois, 1999 (Amphibia: Rhacophoridae) from West Kalimantan, Indonesia	51–72
<b>Mulyadi</b> New records and redescription of <i>Labidocera rotunda</i> Mori, 1929 (Copepoda, Calanoida, Pontellidae) from Sebatik Island, North Kalimantan, Indonesia, with notes on its species-group	73–84
<b>Djunijanti Peggie</b> Biological aspects of <i>Papilio peranthus</i> (Lepidoptera: Papilionidae) as observed at Butterfly Research Facility - LIPI, Cibinong, Indonesia	85-102
Susan M. Tsang and Sigit Wiantoro Review - Indonesian flying foxes: research and conservation status update	103–113

# TREUBIA

# (A JOURNAL ON ZOOLOGY OF THE INDO-AUSTRALIAN ARCHIPELAGO)

ISSN : 0082 - 6340 E-ISSN : 2337 - 876X Date of issue: DECEMBER 2019

This abstract sheet may be reproduced without permission or charge

UDC: 595.76(594.53)

Yaheita Yokoi

Callidiopini beetles (Coleoptera: Cerambycidae) in the collection of Museum Zoologicum Bogoriense, Indonesia

TREUBIA, December 2019, Vol. 46, pp. 1–20.

Callidiopini species in the collection Zoologicum of Museum Bogoriense, Indonesian Institute of Sciences (LIPI) were examined. Three new species of the genus Ceresium Newman, 1842, are described, i.e. C. clytinioides sp. nov., C. sugiartoi sp. nov., both from Kalimantan, and C. emarginatum sp. nov. from Papua. One new species of the Examnes Pascoe, 1869. from genus Kalimantan, E. subvermiculatus sp. nov. is described.

(Yaheita Yokoi, Hiroshi Makihara and Woro A. Noerdjito)

**Keywords**: Asia, Kalimantan, longhorn beetle, New Guinea, taxonomy

UDC: 595.78.001.03(594.81)

R.I. Vane-Wright

The identity of *Euploea tulliolus* goodenoughi Carpenter, 1942, a crow butterfly (Lepidoptera: Nymphalidae, Danainae) from Papua New Guinea

TREUBIA, December 2019, Vol. 46, pp. 21–34.

The nominal taxon Euploea tulliolus goodenoughi Carpenter, 1942, based on a unique crow butterflv collected on Goodenough Island in 1913, is shown to represent a small, aberrant female of the locally common *Euploea leucostictos* eustachius (Kirby, 1889). This new synonymy invalidates the only previous record of the Purple Crow, Euploea tulliolus (Fabricius, 1793), from the islands of Milne Bay Province, Papua New Guinea. However, two female Euploea tulliolus collected from islands in the Louisiade Archipelago during 2010 are reported here, constituting the first valid records of the Purple Crow from the Milne Bay islands.

(R.I. Vane-Wright)

**Keywords**: *tulliolus* species complex, new synonymy, new records, Milne Bay islands, *Euploea leucostictos* 

UDC: 595.762(594.31)

Raden Pramesa Narakusumo

Four new species of *Epholcis* Waterhouse (Coleoptera: Scarabaeidae: Melolonthinae: Maechidiini) from the Moluccas, Indonesia

TREUBIA, December 2019, Vol. 46, pp. 35–50.

Here, we provide the first record of the chafer beetle genus *Epholcis* Waterhouse, 1875 from the Moluccas, Indonesia. We describe four new species: *E. acutus* sp. nov., *E. arcuatus* sp. nov., *E. cakalele* sp. nov., and *E. obiensis* sp. nov. A lectotype is designated for *Maechidius moluccanus* Moser, 1920, which is redescribed and transferred to the genus *Epholcis* as *E. moluccanus* (Moser) comb. nov.

(Raden Pramesa Narakusumo and Michael Balke)

Keywords: Coleoptera, *Epholcis*, Maechidiini, Melolonthinae, Moluccas

UDC: 597.82(594.17)

Mediyansyah

A new tree frog of the genus Kurixalus Ye, Fei & Dubois, 1999 (Amphibia: Rhacophoridae) from West Kalimantan, Indonesia

TREUBIA, December 2019, Vol. 46, pp. 51–72.

*Kurixalus absconditus* sp. nov., a new species of tree frog of the genus *Kurixalus*, described from West Kalimantan on the basis of molecular phylogenetic and morphological evidence. The new species can be distinguished from its congeners by a combination of following morphological characters: having smaller body size, more prominent of mandibular symphysis, skin smooth on throat, vomerine odontophores two oblique series touching anterior corner of choanae and widely separated, vomerine teeth thick, buccal cavity narrow and deep, choanae with teardrop shaped, single vocal slit, weakly crenulated dermal fringe on fore- and hindlimbs.

(Mediyansyah, Amir Hamidy, Misbahul Munir and Masafumi Matsui)

**Keywords**: *Kurixalus absconditus* sp. nov., new species, West Kalimantan

UDC: 594.34.001.03(594.11)

#### Mulyadi

New records and redescription of Labidocera rotunda Mori, 1929 (Copepoda, Calanoida, Pontellidae) from Sebatik Island, North Kalimantan, Indonesia, with notes on its species-group

TREUBIA, December 2019, Vol. 46, pp. 73–84.

During a plankton trip around Sebatik Island, North Kalimantan, a copepod Labidocera rotunda Mori, 1929 (Calanoida, Pontellidae) was collected for the first time in Indonesian waters. Both sexes are redescribed and compared to previous descriptions. The geographical distribution of the species confirms that it is of Indo-Pacific origin. There has been a mix-up between L. rotunda described by Mori (1929) from Pusan, Korea and L. bipinnata from Sagami Bay, described by Tanaka (1936). Fleminger et al. (1982) have argued that the minor difference is based on the presence or absence of cephalic hooks and had synonymized L. bipinnata with L. rotunda.

(Mulyadi)

Keywords: copepods, Indonesia, *Labidocera rotunda*, new record, Pontellidae

UDC: 595.78:57.01(594.53)

Djunijanti Peggie

Biological aspects of *Papilio peranthus* (Lepidoptera: Papilionidae) as observed at Butterfly Research Facility - LIPI, Cibinong, Indonesia

TREUBIA, December 2019, Vol. 46, pp. 85–102.

Papilio peranthus is endemic to Indonesia, where it occurs on several islands and island groups. This beautiful butterfly is extensively traded, thus efforts to breed this species are very desirable. Captive breeding research was conducted on *P. peranthus* during September 2016 to December 2018. In total, 221 individuals were available for observation. Data on the life cycle of the species, together with observations on females being approached for mating, and female oviposition after presented. The result mating, are demonstrate that *P. peranthus* is not Observations on monogamous. other biological aspects are also reported.

(Djunijanti Peggie)

**Keywords**: egg-laying, mating, life cycle, *Papilio peranthus*, parent stocks

#### UDC: 599.41:001.891(594)

Susan M. Tsang

**Review - Indonesian flying foxes: research and conservation status update** 

TREUBIA, December 2019, Vol. 46, pp. 103–113.

Flying foxes important are ecological keystone species on many archipelagoes, and Indonesia is home to over a third of all flying fox species globally. However, the amount of research on this clade belies their importance to natural systems, particularly as they are increasingly threatened by anthropogenic development and hunting. Here, we provide a review of the literature since the publication of the Old World Fruit Bat Action Plan and categorize research priorities as high, medium, or low based on the number of studies conducted. A majority of the research priorities for Indonesian endemics are categorized as medium or high priority. Low priority ratings were in multiple categories for widespread flying fox species found throughout Southeast Asia, though much of the data were from outside of the Indonesian extent of the species range. These research gaps tend to highlight broader patterns of research biases towards western Indonesia, whereas significant research effort is still needed in eastern Indonesia, particularly for vulnerable island taxa.

> (Susan M. Tsang and Sigit Wiantoro)

Keywords: bats, conservation, Pteropodidae, Pteropus, threats

DOI: 10.14203/treubia.v46i0.3794

### THE IDENTITY OF *EUPLOEA TULLIOLUS GOODENOUGHI* CARPENTER, 1942, A CROW BUTTERFLY (LEPIDOPTERA: NYMPHALIDAE, DANAINAE) FROM PAPUA NEW GUINEA

## **R.I. Vane-Wright**<sup>\*1,2</sup>

<sup>1</sup>Durrell Institute of Conservation and Ecology, School of Anthropology and Conservation, University of Kent, Canterbury, CT2 7NR, UK; <sup>2</sup>Life Sciences, Natural History Museum, Cromwell Road, London SW7 5BD, UK \*e-mail: dickvanewright@btinternet.com

Received: 24 October 2019; Accepted: 14 November 2019

### ABSTRACT

The nominal taxon *Euploea tulliolus goodenoughi* Carpenter, 1942, based on a unique crow butterfly collected on Goodenough Island in 1913, is shown to represent a small, aberrant female of the locally common *Euploea leucostictos eustachius* (Kirby, 1889). This new synonymy invalidates the only previous record of the Purple Crow, *Euploea tulliolus* (Fabricius, 1793), from the islands of Milne Bay Province, Papua New Guinea. However, two female *Euploea tulliolus* collected from islands in the Louisiade Archipelago during 2010 are reported here, constituting the first valid records of the Purple Crow from the Milne Bay islands.

Keywords: tulliolus species complex, new synonymy, new records, Milne Bay islands, Euploea leucostictos

#### ABSTRAK

Takson nominal *Euploea tulliolus goodenoughi* Carpenter, 1942, berdasarkan pada satu specimen kupu-kupu unik yang dikoleksi di Pulau Goodenough pada tahun 1913, terlihat mewakili satu betina aneh yang kecil dari *Euploea leucostictos eustachius* (Kirby, 1889) yang umum secara lokal. Sinonimi baru ini menjadikan tidak valid rekaman sebelumnya bagi kupu-kupu *Euploea tulliolus* (Fabricius, 1793) dari pulau-pulau di Provinsi Milne Bay, Papua Nugini. Namun, dua individu betina *Euploea tulliolus* yang dikoleksi dari pulau-pulau di Louisiade Archipelago pada tahun 2010 dilaporkan di sini, yang merupakan rekaman-rekaman valid yang pertama bagi kupu-kupu Purple Crow dari pulau-pulau di Milne Bay.

Kata kunci: kompleks spesies *tulliolus*, sinonimi baru, rekaman-rekaman baru, pulau-pulau di Milne Bay, *Euploea leucostictos* 

#### **INTRODUCTION**

The crow butterflies of the *Euploea tulliolus* complex represent one of numerous unsatisfactory species-level problems still affecting milkweed butterfly systematics – including the strong possibility that *E. tulliolus* itself comprises two or more biological species (e.g. Edgar et al., 1973; Holloway & Peters, 1976). Even reliable separation of isolated material into the four currently recognized morphospecies of the complex, *E. tulliolus* (Fabricius), *E. hewitsonii* Felder & Felder, *E. stephensii* Felder & Felder, and *E. darchia* (Macleay), as first proposed by Corbet (1942), can be a challenge (Ackery & Vane-Wright, 1984, p. 52). Collections made by John Tennent during 2010–2016 of representative *Euploea* from the islands of Milne Bay Province, Papua New Guinea, have stimulated fresh research on the crow butterflies of this region (Vane-Wright, in prep.; Tennent, in prep.), including resolution of a long-standing curiosity reported here – the identity of *E. tulliolus goodenoughi* Carpenter, 1942 (Figs 1 & 2), first questioned in print by Parsons (1998).

#### Acronyms and abbreviations

BM	British Museum [Natural History]
fwl	forewing length
MBP	Milne Bay Province, Papua New Guinea
NHMUK	Natural History Museum, London UK

### The Euploea tulliolus complex

According to Ackery & Vane-Wright (1984), the four members of the *Euploea tulliolus* complex belong to a subclade designated '211.22226' in which they also included *E. gamelia* (Hübner – from Java), *E. martinii* de Nicéville (Sumatra), *E. blossomae* Schaus (Philippines), and *E. cordelia* Martin (Sulawesi). These eight (morpho-)species are united by various features, including a distal anastomosis of forewing veins Sc and R<sub>1</sub>. However, this character is not uniquely derived within the Danaini, occurs erratically in some other *Euploea* species, and is not even constant within *E. tulliolus* itself (Ackery & Vane-Wright, 1984, pp. 26, 50, 53).

Members of the *tulliolus* complex (which Corbet 1943 also referred to as subgenus *Calliploea* Butler; type species *Danais darchia* Macleay, 1826), in addition to their (inconstant) subcostal and radial anastomosis, are relatively small in size, lack male forewing androconial organs, generally have a raised greyish-yellow upperside hindwing androconial patch largely restricted to the anterior half of the discal cell (grossly similar to the condition seen in *E. leucostictos* (Gmelin) – a species that occurs from Talaud and Maluku to Fiji), and generally lack a forewing discal cell recurrent veinlet. By their possession of an alar organ in forewing cell CuA<sub>2</sub> (of the type found in *E. core amymone* (Godart): Boppré & Vane-Wright, 1989), male *E. leucostictos* are readily separable from all butterflies belonging to the *tulliolus* complex.

As pointed out by Corbet (1942), one of the challenges of the complex lies in the geographical overlaps (and non-overlaps) between pairs of the morphospecies, and the significance we may attach to this. Table 1 indicates the principal areas where the four morphospecies occur, and notably where they are believed to coexist. Superscripts relate to notes at the foot of the table.

From Table 1 it is evident that, having discounted Corbet's (1942) claim regarding the Sula Islands, and despite continuing work since, it remains the case that there are only two, albeit extensive areas where two, but never more than two members of the *E. tulliolus* complex coexist: New Guinea, including the islands of Milne Bay (Parsons, 1998), and Australia (Common & Waterhouse, 1981; Braby, 2000). In both areas *E. tulliolus* has the Sc/ $R_1$  anastomosis.

region\morphospecies	E. hewitsonii	E. tulliolus	E. stephensii	E. darchia
Taiwan		٠		
Philippines <sup>1</sup>		•		
Borneo		•		
Indo-China*		•		
Malay Peninsula*		•		
Sumatra*		•		
Java*		•		
W Lesser Sundas		•		
Sulawesi	•			
Sula Islands <sup>2</sup>	•			
E Lesser Sundas <sup>3</sup>				•
Australia <sup>4</sup>		•		•
N & C Maluku			•	
Bismarcks			•	
New Guinea		•	•	
Islands of MBP <sup>5</sup>		•	•	
Vanuatu <sup>6</sup>		•		
Solomons* <sup>7</sup>		•		
Fiji		•		

**Table 1.** General distribution matrix for the four morphospecies of the *E. tulliolus* complex (see text for explanation)

\*Areas where anastomosis of veins Sc and  $R_1$  is rare, or does not occur (Ackery & Vane-Wright, 1984, p. 53).

<sup>1</sup>That only the *E. tulliolus* morphospecies is known from the entire Philippines is confirmed by Treadaway & Schroeder (2012).

<sup>2</sup>Despite Corbet's (1942) comment that 'two forms' occur together in the Sula Islands, the presence of *E. stephensii* on Sula was questioned by Ackery & Vane-Wright (1984: 133) and discounted (without comment) by Vane-Wright & de Jong (2003).

<sup>3</sup>This area is taken to include Timor to Aru and the Banda Sea. Ackery & Vane-Wright (1984: 140) indicated uncertainty regarding to which morphospecies the *tulliolus* complex representative found on Wetar belongs; Rawlins (2007, p. 49) included it in *E. darchia* as an endemic subspecies, without comment, and this is accepted here.

<sup>4</sup>Queensland is the accepted type locality for *Papilio tulliolus* Fabricius, 1793 (Edwards et al., 2001).

<sup>5</sup>The first authentic records for *E. tulliolus* from MBP islands are documented in this paper. The presence of both *E. tulliolus* and *E. stephensii* on Kwaraiwa Island is also demonstrated (see Discussion).

<sup>6</sup>Confirmed for the whole of Vanuatu by Tennent (2009). Morphospecies *tulliolus* is also the only member of the complex found in Santa Cruz, New Caledonia and parts of the Central Pacific (Tennent 2006).

<sup>7</sup>Confirmed for the whole of the Solomons by Tennent (2002). Carpenter's (1953) tentative record of *E. stephensii* from Shortland is discounted (Ackery & Vane-Wright, 1984; Tennent 2002). D'Abrera (1990, p. 188) treated the Solomons population as a separate, endemic species, *E. pyres* Godman & Salvin which, although he offered no argumentation for this status, could well be correct.

#### **MATERIALS AND METHODS**

### **Critical comparisons**

Based on the compilations of Carpenter (1953) and Ackery & Vane-Wright (1984), together with information from the recent fieldwork of John Tennent, 13 species of *Euploea* are currently known to be represented on the islands of MBP (Vane-Wright, in prep.). Nine of these have a forewing recurrent veinlet (Ackery & Vane-Wright, 1984, p. 49): *Euploea sylvester* (Fabricius), *E. boisduvalii* Lucas, *E. algea* (Godart) (currently includes *E. irene* Fruhstorfer as a subspecies, but this may be distinct – Vane-Wright, in prep.), *E. eurianassa* Hewitson, *E. alcathoe* (Godart), *E. treitschkei* Boisduval, *E. modesta* Butler, *E. wallacei* Felder & Felder, and *E. batesii* Felder & Felder. These were all included by Ackery & Vane-Wright (1984, p. 48) within *Euploea* sub-clade ".3". The other four species lack the veinlet, and were all included by Ackery & Vane-Wright (*loc. cit.*) in their sub-clade ".222": *E. phaenareta* (Schaller), *E. tulliolus, E. stephensii* and *E. leucostictos*. Examination of the holotype of Carpenter's *E. tulliolus goodenoughi* (below) confirms that it lacks a recurrent veinlet.

Parsons (1998, p. 512) made several pertinent points: "Ssp. goodenoughi is, to date, known by only its holotype female ... Because of its lack of a mauve sheen the specimen possibly represents an aberrant dwarf female form of *Euploea leucostictos* ... *Euploea stephensii jamesi* is very similar to *tulliolus* ... [but its] upperside [also] lacks the strong purple sheen present on that of *tulliolus*." Consequently, while all 13 species have been taken into account, the focus here is comparison of Carpenter's unique holotype (Figs 1 & 2) with the local species of 'sub-clade .3' known from the area. Of these, *E. phaenareta*, the largest of all *Euploea* (fwl rarely if ever less than 45 mm) is discounted on size alone.

#### Hale Carpenter's record of E. tulliolus from Goodenough Island

Carpenter (1953, p. 112) stated of *Euploea tulliolus goodenoughi* that "Only the type female is known." According to Parsons (1998, p. 512) this remained the case, and there appear to have been no further records since. Ackery & Vane-Wright (1984, p. 155) listed *E. t. goodenoughi* from numerous Fijian islands, but this was a *lapsus calami* for the well-known *E. tulliolus forsteri* Felder & Felder (type locality Fiji; Tennent 2006). The holotype of *E. tulliolus goodenoughi* Carpenter (Figs 1, 2), now in NHMUK, bears the five following labels (verbatim – with each label separated here by double solidus; each line per label by a single solidus; the first label is printed with black-edges, in typical Walter Rothschild collection style): "Goodenough Isl., / 2500—4000 ft. / March—May 1913. / A. S. Meek. // [handwritten] <u>Property of Tring. Mus.</u> / Holotype Euploea / tulliolus sbsp. nov. / goodenoughi / Carpenter. 1942 MS. // [printed] Rothschild / Bequest / B.M. 1939-1 //



**Figures 1, 2.** Holotype of *Euploea (Calliploea) tulliolus goodenoughi* Carpenter, 1942 [fwl 34 mm]. [This is a small and somewhat aberrant female of *Euploea leucostictos eustachius* – see Results.]

[printed] Holotype // [handwritten] goodenoughi / Carpenter 1942 / Proc. R. ent. Soc. Lond. / (B) 11: 134." Alfred Meek, one of Rothschild's most able collectors, is known to have visited Goodenough during 1913 (Parsons, 1998, p. 640), and there is no reason to doubt the provenance of this specimen.

# **Critical characters**

Seven critical characters, in part drawn from the argumentation scheme of Ackery & Vane-Wright (1984) and the wing pattern character matrix of Carpenter (1953), are proposed for practical separation of female *Euploea tulliolus, E. stephensii* and *E. leucostictos* within the MBP islands fauna, with special reference to the holotype of *E. t. goodenoughi*. Comparison with other *Euploea* taxa, notably *E. stephensii* and *E. leucostictos*, has been based on *Euploea* material from the islands of MBP kindly made available by John Tennent, as well as numerous other specimens in NHMUK. (Note: cubital wing vein nomenclature follows Smith & Vane-Wright, 2001, not Ackery & Vane-Wright, 1984.)

- 1. Anastomosis of forewing veins Sc and R<sub>1</sub>: present or absent.
- Extent of separation by dark scales of forewing upperside pale submarginal spots in cells R<sub>5</sub> and M<sub>1</sub>: almost limited to scaling on vein M<sub>1</sub> or wider.
- 3. Expression of underside marginal pale spots ('admarginals' of Carpenter, 1942, 1953) on both wings: extensive or almost obsolete.
- 4. Expression on underside forewing cell  $CuA_1$  of a large subquadrate greyish postdiscal spot confluent with the whitish submarginal spot in the same cell: present or absent.
- 5. Extent of nacreous area of female forewing underside in cell CuA<sub>2</sub>: almost reaching wing margin or not.
- 6. Length of basal section of hindwing vein Rs (to origin of upper discocelluar cross vein, *r*-*m*) compared with basal section of the cubitus (to separation of CuA<sub>1</sub> and CuA<sub>2</sub>): relatively long or short.
- 7. Postdiscal spot in underside forewing cell M<sub>3</sub>: present or absent.

### RESULTS

Evaluation of the holotype of *E. tullilous goodenoughi* with respect to the seven critical characters listed above give the following results:

- 1. Forewing veins Sc and  $R_1$  do not anastomose (Fig. 3), running parallel but clearly separate. Although not constant, an anastomosis (Fig. 4) of these two veins is an apomorphy of *E. tulliolus* sensu stricto (type locality Queensland, Australia), including those populations found in mainland New Guinea currently treated as subspecies *E. t. dudgeonis* (Grose Smith, 1894). A similar anastomosis occurs in *E. stephensii*. No such anastomosis is known to occur in *E. leucostictos eustachius* (Kirby) although the two veins can run close together in some specimens, as they do (even more closely) in *E. tulliolus* that do not show complete anastomosis.
- 2. Forewing upperside with pale submarginal spot in cell  $R_5$  separated from pale submarginal in  $M_1$  by dark scales extending over the wing membrane in cell  $M_1$  in addition to those covering vein  $M_1$ , such that the two spots are clearly separated (Fig. 1). This wide separation is a constant feature of *E. leucostictos eustachius* (Figs 5 & 7). In contrast, on the forewing upperside of regional *E. tulliolus* these two submarginal spots (the proximal margins of which are typically tinged with violet) are separated by little more than the dark scales of vein  $M_1$ , so that the two spots appear almost confluent (Figs 10 & 12). *E. stephensii* is variable, but the great majority exhibit the wider separation seen in *E. leucostictos*.
- 3. Marginal pale spots ('admarginals' of Carpenter, 1942, 1953) on underside of both wings almost entirely lacking (Fig. 2). *E. tulliolus* often has a complete array of these spots on both wings, and although reduction can occur, invariably there are at least some marginal spots (Figs 4, 11 & 13). *E. leucostictos eustachius* is very variable in this regard, but specimens with totally black underside margins, completely lacking marginals (cf. *goodenoughi* holotype, Fig. 2) are frequent (Figs 6 & 8). Marginals are often well expressed in *E. stephensii*.
- 4. Underside forewing cell CuA<sub>1</sub> with a large subquadrate greyish postdiscal spot confluent with the whitish submarginal spot in the same cell (Figs 2, 3) an aberrant feature of the goodenoughi holotype found occasionally in *E. leucostictos eustachius* (e.g. Fig. 8), but never in *E. tulliolus* which always has only a very small, rounded, pale violet postdiscal spot in this cell (Figs 4, 11 & 13). This feature reliably differentiates both *E. tulliolus* and typical *E. leucostictos* from *E. stephensii*, the last never having an underside postdiscal spot of any sort in forewing CuA<sub>1</sub>.

- 5. Nacreous area of female forewing underside in cell CuA<sub>2</sub> (Fig. 2) extensive and silvery. This is the normal condition in *E. leucostictos eustachius* (Figs 6 & 8), in slight contrast to the distally less extensive nacreous area of female *E. tulliolus* (Figs 11 & 13). *E. stephensii* appears intermediate, but more work on this is required (Vane-Wright in prep.).
- Length of basal section of hindwing vein Rs measured in relation to basal section of cubitus (CuA) relatively short in comparison to *E. tulliolus*. In *E. leucostictos* this difference, with the latter length divided by the former (b/a see Fig. 9), gives a ratio of >1.25. The corresponding ratio for both *E. tulliolus* and *E. stephensii* is <1.2. The value obtained for the holotype of *goodenoughi* is 1.33. *E. phaenareta* (Fig. 9) is comparable to *E. leucostictos*.
- 7. Underside forewing cell M<sub>3</sub> with a postdiscal spot (Figs 2, 3). Carpenter (1942, p. 135) drew attention to this feature of the *goodenoughi* holotype, stating "I have not seen a discal 3 in any other specimen of the *tulliolus* complex." Although not frequent, an underside forewing "discal 3" (= postdiscal spot in cell M<sub>3</sub>) is quite often found in *E. leucostictos eustachius* (e.g. Fig. 6), but it was not observed in any of the *E. tulliolus* or *E. stephensii* specimens examined in preparation of this account.

Until now the only record for *E. tulliolus* – the Purple Crow – from the islands of Milne Bay Province (MBP), Papua New Guinea, has been the holotype of *Euploea tulliolus goodenoughi*. The features of this specimen reported above demonstrate that Carpenter's taxon is "an aberrant female form of *E. leucostictos*", as correctly speculated by Parsons (1998, p. 512). This gives the following new synonymy:

# Euploea leucostictos eustachius (Kirby, 1889)

- Papilio leucostictos Gmelin, 1790, p. 2289. Lectotype female, Indonesia, [Ambon] (National Museum of Ireland, Dublin) [examined], designated Vane-Wright 1975, p. 41 (see also Corbet, 1947, p. 228, pl. 4, fig. 1).
- Lemnas [sic] mutabilis nemertes Hübner, [1807], pl. 26, figs 3, 4; manuscript text, Hemming 1937b, pp. 102–104. Indonesia [Ambon "Insel Amboina"; original material lost]. [Year of publication of pl. 26: Hemming 1937a: p. 401.] (See Kirby, 1869, p. 359; Corbet, 1947, p. 229.)
- Salpinx eustachius Kirby, 1889, p. 158. Three male syntypes, Papua New Guinea, Louisiade Archipelago, Rossel, 18.x.1888, B. Thomson (NHMUK) [examined].
- *Euploea (Calliploea) tullilous goodenoughi* Carpenter, 1942, p. 134. Holotype female, Papua New Guinea, d'Entrecasteaux Islands, Goodenough Island, 2500–4000 ft, iii–v 1913, *A.S. Meek* (NHMUK) [examined]. Syn. Nov.

Note: Application of the name *Salpinx eustachius* Kirby as a subspecies of *E. leucostictos* from Rossel and Goodenough and elsewhere in the Milne Bay islands follows the provisional arrangement of Parsons (1998, p. 510), based on D'Abrera (1977). Data for the two female *eustachius* illustrated in Figs 5–8: Louisiade Archipelago, Papua New Guinea, Milne Bay Province. 5 & 6 – north coast Sudest Island, Anaethe village, 11° 26' 11" S / 150° 26' 03" E, SL–20 m, 1.iv.2012, John Tennent; 7 & 8 – north east Basilaki Island, Gigia village area, 10° 35' 79" S / 151° 01' 61" E, SL–20 m, 3.ix.2010, John Tennent.

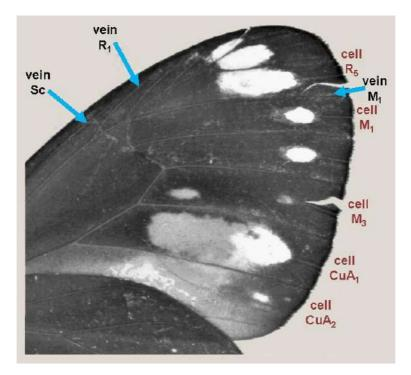




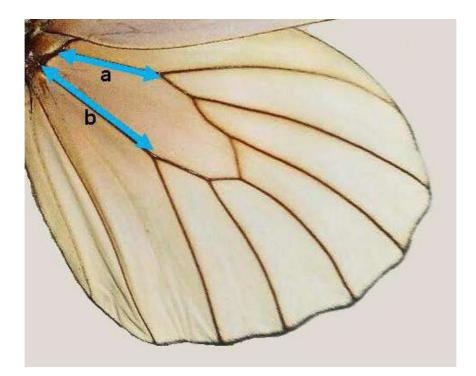
Figure 3. Underside left forewing of holotype of *Euploea* (*Calliploea*) tulliolus goodenoughi (greyscale).



**Figure 4**. Underside left forewing of *Euploea tulliolus* from Kwaraiwa Island, Milne Bay Province (greyscale).



**Figures 5–8**. Two small females of *Euploea leucostictos eustachius* from the Louisiade Archipelago: **5** (upperside), **6** (underside) Sudest Island [fwl 30 mm]; **7** (upperside), **8** (underside) Basilaki Island [fwl 36 mm]. [For full data, see text.]



**Figure 9.** Hindwing upperside of female *Euploea phaenareta unibrunnea* f. 'browni' [New Britain]. (a): basal section of vein Rs; (b) basal section of vein CuA. [length b / length a = ca 1.37. See text.]

#### DISCUSSION

Hale Carpenter (and evidently George Talbot, mentioned in Carpenter's original description) was probably deceived as to the true identity of Meek's specimen by its size (forewing length 34 mm). A good alternative common name for *Euploea tulliolus* is the Dwarf Crow – for a *Euploea* it is a small butterfly, rarely exceeding a forewing length of 35 mm. However, what is not widely appreciated is how much the supposedly far larger *E. leucostictos eustachius* varies in size – while many individuals approach 45 mm forewing length, specimens of both sexes at only 30 mm (Fig. 5), or even less, are not uncommon.

## Two authentic Euploea tulliolus from the Milne Bay Islands

Having shown that the only previous record of *Euploea tulliolus* from the islands of Milne Bay Province is based on a species-level misidentification, one might conclude that *E. tulliolus* does not, after all, occur on any of the MBP islands. But this is not the case – among the *Euploea* material obtained by John Tennent, there are two females from the Louisiade Archipelago which, based on the seven criteria presented above, can be identified with confidence as representatives of this species – even though they lack a strong violet 'wash' or sheen to the wings regarded as typical of the species. *E. tulliolus* females are often

less iridescent than males, and the wings of these females do have a violet sheen, albeit not pronounced.

## *Euploea tulliolus* (Fabricius, 1793)

*Papilio tulliolus* Fabricius, 1793, p. 41. Male syntype(s), [Australia, Queensland] (whereabouts unknown, stated by Fabricius to be in collection of William Jones) [original figure in *Jones Icones*, vol. 2(2) pl. 67, examined] (see Edwards et al., 2001, p. 321).

The two specimens (Figs 10–13) bear the following data, respectively: Papua New Guinea, Milne Bay Province, Engineer group (Louisiades), Kwaraiwa (=Watts) Island, 10°  $37.34S / 151^{\circ}16.91E$ , SL–90 m, 31.vii.2010, John Tennent; and Papua New Guinea, Milne Bay Province, eastern Louisiades, Deboyne group, Panapompom Island (north coast), 10°  $45.27S / 152^{\circ}20.88E$ , SL–80 m, 16.xi.2010, John Tennent. Now deposited in NHMUK, these specimens constitute the first authentic published records of *E. tulliolus* from the islands of Milne Bay Province. More material would be required to make any meaningful conclusion regarding subspecies, but they could belong to the Papua New Guinea mainland race *E. tulliolus dudgeonis*, as recognised by Parsons (1998).

However, Chris Müller has pointed out to me that a number of endemic butterfly subspecies are currently recognized from the Louisiades (e.g. *Ornithoptera priamus caelestis* (Rothschild, 1898), *Pachliopta polydorus aignanus* (Rothschild, 1898), *Taenaris catops mylaecha* (Westwood, 1851), *Taenaris artemis melanops* (Grose Smith, 1897), *Pantoporia venilia louisa* Eliot, 1969). So, the possibility of subspecific (phenotypic) distinction for these newly recorded *Euploea tulliolus* should not be ruled out. The two females are actually themselves quite divergent, the Watts specimen being darker than that from Panapompom – so it is conceivable that two or even more subspecies of the Dwarf Crow are to be found within the numerous islands and island groups of MBP.

In this context it is worth noting that Watts (Engineer Group) and Panapompom (Deboynes) are located about 110 km apart within the 160 km Louisiade Archipelago. These islands lie, respectively, some 170 and 300 km south-east of the d'Entrecasteaux Islands, the group that includes Goodenough. Thus, on present evidence, it is quite likely that *E. tulliolus* does not occur in the d'Entrecasteaux group. *E. stephensii* is widespread throughout the MBP islands. John Tennent's material demonstrates that *E. tulliolus* is sympatric with *E. stephensii jamesi* (Butler) on Kwaraiwa Island.



**Figures 10–13**. Female *Euploea tulliolus* from the Louisiade Archipelago: **9** (upperside), **10** (underside), Kwaraiwa (= Watts) Island [fwl 32 mm]; **11** (upperside), **12** (underside), Panapompom Island [fwl 31.5 mm]. [For full data, see text.]

#### ACKNOWLEDGMENTS

The author is most grateful to Michael Boppré (Freiburg) for assistance with and discussion about *Euploea* on many occasions. Val McAtear (Royal Entomological Society) and library staff of the Natural History Museum, London (UK), have been unfailingly helpful with my requests for literature, as have been Blanca Huertas, Geoff Martin and David Lees at the NHMUK regarding access to the museum's collections. I am also much indebted to The Leverhulme Trust for support (Emeritus Fellowship 2017–2019). In reviewing the MS, Chris Müller kindly made several interesting points that I have gladly incorporated into the Discussion, and the Editor made many suggestions for improving the structure of the paper, for which I am also very grateful. Finally, it is my special pleasure to acknowledge John Tennent for access to the very interesting material of *Euploea* he collected in Milne Bay Province during several arduous visits, and for discussion, literature, and the photographs included in this paper.

## REFERENCES

Ackery, P.R. & Vane-Wright, R.I. 1984. Milkweed Butterflies. New York: Cornell UP: ix + 425 pp.

- Boppré, M. & Vane-Wright, R.I. 1989. Androconial systems in Danainae (Lepidoptera): functional morphology of *Amauris, Tirumala, Danaus* and *Euploea. Zoological Journal of the Linnean Society*, 97: 101–133.
- Braby, M.F. 2000. *Butterflies of Australia. Their Identification, Biology and Distribution.* Volume 2. Collingwood (Melbourne): CSIRO: vii + 459 976 pp.
- Carpenter, G.D.H. 1942. Revisional notes on Melanesian Euploea (Lep.) with descriptions of new subspecies and forms. Appendix by G. Talbot. Proceedings of the Royal Entomological Society of London (B), 11: 127–140.
- Carpenter, G.D.H. 1953. The genus *Euploea* (Lep. Danaidae) in Micronesia, Melanesia, Polynesia and Australia. *Transactions of the Zoological Society of London*, 28(1): 1–165, 1 map, 9 pls.
- Common, I.F.B. & Waterhouse, D.F. 1981. *Butterflies of Australia* (revised edn). Sydney: Angus & Robertson: xiv + 682 pp., 49 pls.
- Corbet, A.S. 1942. Revisional notes on the genus *Euploea* F. Annals and Magazine of Natural History, London, (11)9: 253–267.
- Corbet, A.S. 1943. A key for the separation of the Indo-Australian and African species of the genus Euploea F. (Lep. Danaidae). Proceedings of the Royal Entomological Society of London B, 12: 17–22.
- Corbet, A.S. 1947. Papers on Malaysian Rhopalocera: II. The type of *Papilio leucostictos* Gmelin, 1790. *Entomologist*, 80: 228–229, 1 pl.
- D'Abrera, B. 1977. Butterflies of the Australian Region. Second edition. Melbourne: Lansdowne Press: 415 pp.
- D'Abrera, B. 1990. *Butterflies of the Australian Region*. Third [revised] edition. Melbourne: Hill House: 416 pp.
- Edgar, J.A., Culvenor, C.C. & Robinson, G.S. 1973. Hairpencil dihydropyrrolizines of Danainae from the New Hebrides. *Journal of the Australian Entomological Society*, 12: 144–150.
- Edwards, E.D., Newland, J. & Regan, L. 2001. Zoological Catalogue of Australia, 31.6, Lepidoptera: Hesperioidea, Papilionoidea. Collingwood (Melbourne): CSIRO Publishing: 615 pp.
- Fabricius, J.C. 1793. *Entomologia Systematica Emendata et Aucta*. Hafniae: Proft & Storch: iv + 487 pp.
- Gmelin, J.F. 1790. In Linnaeus C, Systema Naturae 13th edition 1(5): 2225–3020. Lipsiae: G.E. Beer: 2225–3020 pp.
- Hemming, F. 1937a. Hübner volume 1. London: Classey: xxxiv + 605 pp.
- Hemming, F. 1937b. Hübner volume 2. London: Classey: xi + 274 pp.
- Holloway, J.D. & Peters, J.V. 1976. The butterflies of New Caledonia and the Loyalty Islands. Journal of Natural History, 10: 273–318.
- Hübner, J. 1806–[1819]. Sammlung exotischer Schmetterlinge volume 1: [vi], 213 pls. Augsburg: C. Geyer. [Dates of publication: Hemming 1937a, pp. 401–405.]
- Kirby, W.F. 1869. On the diurnal Lepidoptera described in Gmelin's edition of the Systema Naturae. Transactions of the Entomological Society of London, 1869: 355–362.
- Kirby, W.F. 1889. On the collection of Lepidoptera formed by Basil Thomson Esq., in the Louisiade Archipelago. *Annals and Magazine of Natural History*, (6)4(20): 156–167.
- Parsons, M.J. 1998. *The butterflies of Papua New Guinea: Their Systematics and Biology*. London: Academic Press: 736 pp + 136 pls.
- Rawlins, A. 2007. An Annotated and Illustrated Checklist of the Butterflies (Papilionoidea) of Wetar Island, Maluku, Indonesia. Maidstone, UK: The author: 95 pp.

- Smith, C.R. & Vane-Wright, R.I. 2001. A review of the afrotropical species of the genus Graphium (Lepidoptera: Rhopalocera: Papilionidae). Bulletin of The Natural History Museum London (Entomology), 70(2): 503–718.
- Tennent, W.J. 2002. *Butterflies of the Solomon Islands: Systematics and Biogeography*. UK: Storm Entomological Publications: 413 pp.
- Tennent, W.J. 2006. A checklist of the butterflies of Melanesia, Micronesia, Polynesia and some adjacent areas. Zootaxa, (1178): 209 pp.
- Tennent, W.J. 2009. *A Field Guide to the Butterflies of Vanuatu*. UK: Storm Entomological Publications: 192 pp.
- Tennent, W.J. (in prep.). Butterflies of the Islands of Milne Bay Province, Papua New Guinea. [provisional title.]
- Treadaway, C.G. & Schroeder, H.G. 2012. Revised checklist of the butterflies of the Philippine Islands (Lepidoptera: Rhopalocera). *Nachrichten des Entomologischen Vereins Apollo*, Suppl. 20: 64 pp.
- Vane-Wright, R.I. 1975. The butterflies named by J. F. Gmelin (Lepidoptera: Rhopalocera). Bulletin of the British Museum (Natural History), Entomology, 32: 17–64, 6 pls.
- Vane-Wright, R.I. (in prep.). A key to the species of *Euploea* found on the islands of Milne Bay Province, Papua New Guinea. [provisional title.]
- Vane-Wright, R.I. & de Jong, R. 2003. The butterflies of Sulawesi: annotated checklist for a critical island fauna. *Zoologische Verhandelingen*, Leiden, (343): 1–267.

#### **INSTRUCTIONS FOR AUTHORS**

TREUBIA is a peer-reviewed, scientific zoological journal with focus on biosystematic aspects of terrestrial and aquatic fauna in the Indo-Australian region. TREUBIA is published yearly and accepts manuscripts within the scope of the journal. It is accessible online at http://e-journal.biologi.lipi.go.id/ index.php/treubia.

The missions of TREUBIA are to: (1) promote sciences and disseminate information in animal systematics and on the biodiversity of the region; (2) participate in the effort of educating public through good quality of scientific media and available professional researchers; (3) establish linkages among zoologists particularly in the field of systematics.

TREUBIA accepts manuscripts based on original research, taxonomic review or short communication. The manuscript should not be offered for prior or simultaneous publication elsewhere. It must be written in English and should use the American English spelling. Manuscripts should be prepared double-spaced in Microsoft Word, using Times New Roman font 12, A4 paper size. Template is available through e-journal. An electronic file of the manuscript along with a formal cover letter – indicating the importance, stating its originality and its approval by all co-authors – should be submitted to the editors of TREUBIA through http://e-journal.biologi.lipi.go.id/index.php/treubia or through email address: treubia@gmail.com.

Concise writing is recommended. All numbers under 10 and any number forming the first word of a sentence must be spelled out, except in the Materials and Methods section of taxonomic papers. Year should be completely written. Names of genera and species should be in italic type. It is recommended to use metric measurements in abbreviation (for examples: kg, cm, ml). Please consult and refer to a recent issue of TREUBIA for an acceptable format. Please note that starting in 2018, we adopt Mendeley reference management application, with Harvard referencing style.

Manuscripts should be presented in the following order (with Conclusions and Appendices if necessary):

**Title section**. This includes the title of the paper (all capitalized), author's full name, author's institution and address (all with first letters capitalized), and e-mail address of the corresponding author. The title should be short, informative and without abbreviation.

**Abstract**. Except for short communications, articles should be accompanied by an abstract. The abstract consists of no more than 250 words in one paragraph which should clearly state the essence of the paper, with no references cited.

**Keywords**. Following the abstract, list up to 5 keywords, all typed in lowercase except a proper noun, separated by commas, presented in alphabetical order.

**Introduction**. The introduction must briefly justify the research and give the objectives. References related to the justification of the research should be cited in the introduction but extensive and elaborate discussion of relevant literature should be addressed in the Discussion section. References are to be cited in the text by the author's surname and year of publication. When citing multiple sources, place them in chronological order, for example: (Glaubrecht, 1999, 2006; Glaubrecht et al., 2009; Maa $\beta$  & Glaubrecht, 2012). For two authors, both names should be cited. For three authors or more, only the first author is given followed by et al.

**Materials and Methods**. Provide a clear explanation of materials and methods used in the research. The place of specimen depository should be mentioned here.

**Results**. The results can be presented in the form of tables and figures when appropriate. The text should explain and elaborate the data presented. Captions of tables, figures, and plates should be inserted where you want them to be inserted. All line drawings, photographs and other figures should be submitted separately in JPEG format and the image size should be at least 1024 by 768 pixels.

**Discussion**. The discussion should interpret the results clearly and concisely, and should discuss the findings in relation with previous publications.

Acknowledgments. Acknowledgments of grants, assistance and other matters can be written in one paragraph.

**References**. List of references should be in alphabetical order by the first or sole author's surname. Journal references should include author's surname and initials, year of publication, title of the paper, full title of the journal (typed in *italic*), volume number and inclusive page numbers. Book references should include author's surname and initials, year of publication, title of the book (typed in *italic*) or/and title of the chapter and editor (if part of a book), publisher, city of publication, and page numbers.

For example:

- Eaton, J.A., van Balen, B., Brickle, N.W. & Rheindt, F.E. 2016. *Birds of the Indonesian Archipelago: Greater Sundas and Wallacea.* 1st ed. Barcelona: Lynx Edicions.
- LaSalle, J. & Schauff, M.E. 1994. Systematics of the tribe Euderomphalini (Hymenoptera: Eulophidae): parasitoids of whiteflies (Homoptera: Aleyrodidae). *Systematic Entomology*, 19: 235–258.
- MacKinnon, J. & Phillips, K. 1993. Field Guide to the Birds of Borneo, Sumatra, Java and Bali. Oxford: Oxford University Press: 491 pp.
- Natural History Museum 2013. Wallace100 celebrating Alfred Russel Wallace's life and legacy. http://www.nhm.ac.uk/nature-online/science-of-natural-history/wallace/index.html 11 October 2013.
- Higgins, P., Christidis, L., Ford, H. & Bonan, A. 2017. Honeyeaters (Meliphagidae). In: J. del Hoyo, A. Elliott, J. Sargatal, D.A. Christie & E. de Juana, eds. *Handbook of the Birds of the World Alive*. Barcelona: Lynx Edicions. http://www.hbw.com.

Upon receiving a manuscript, a Treubia editor will check the compliance with these instructions and will send the manuscript to two reviewers. Based on comments from the reviewers and the suitability of the manuscript, Treubia editors will decide the acceptance or rejection of the manuscript. The author will be notified of the decision and will receive the manuscript with reviewers' comments.

Following the process of reviewing and revising, a final proof will be sent to the first or sole author for correction and approval. Five reprints are supplied free of charge but delivery cost will be charged. Joint authors will have to divide these copies among them at their discretion. Additional reprints can be provided at cost, the order should be placed before the final printing.

# VOL. 46, DECEMBER 2019

# CONTENT

Yaheita Yokoi, Hiroshi Makihara and Woro A. Noerdjito Callidiopini beetles (Coleoptera: Cerambycidae) in the collection of Museum Zoologicum Bogoriense, Indonesia	1–20
R.I. Vane-Wright	
The identity of <i>Euploea tulliolus goodenoughi</i> Carpenter, 1942, a Crow Butterfly (Lepidoptera: Nymphalidae, Danainae) from Papua New Guinea	21–34
Raden Pramesa Narakusumo and Michael Balke	
Four new species of <i>Epholcis</i> Waterhouse (Coleoptera: Scarabaeidae: Melolonthinae: Maechidiini) from the Moluccas, Indonesia	35–50
Mediyansyah, Amir Hamidy, Misbahul Munir and Masafumi Matsui	
A new tree frog of the genus <i>Kurixalus</i> Ye, Fei & Dubois, 1999 (Amphibia: Rhacophoridae) from West Kalimantan, Indonesia	51–72
Mulvadi	
New records and redescription of <i>Labidocera rotunda</i> Mori, 1929 (Copepoda, Calanoida, Pontellidae) from Sebatik Island, North Kalimantan, Indonesia, with notes on its species-group	73–84
Djunijanti Peggie	
Biological aspects of <i>Papilio peranthus</i> (Lepidoptera: Papilionidae) as observed at Butterfly Research Facility - LIPI, Cibinong, Indonesia	85–102
Susan M. Tsang and Sigit Wiantoro	
Review - Indonesian flying foxes: research and conservation status update	103–113